
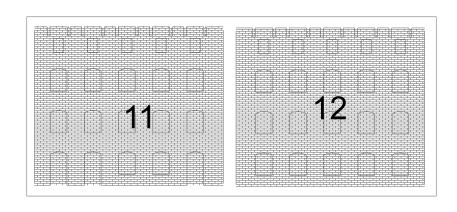
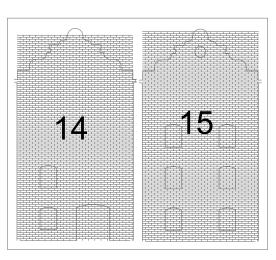


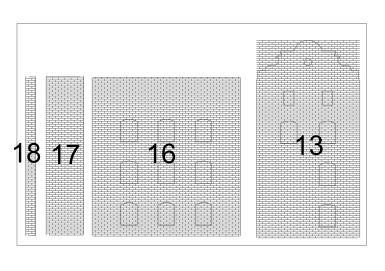
Pivovar ho-tt-n





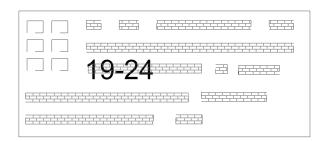




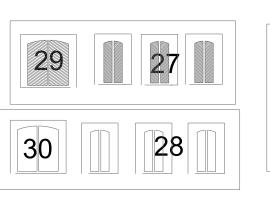


Next we take to carton wall. main building 11+12+13 other 14+15+16+17+18.


other gray parts 19+20+21+22+23+24 is down to wall.




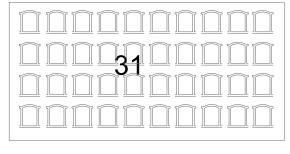
The windows big 25 and small 26 (under the roof) and door 27+28 (3pcs) and 29+30 (1pcs.)

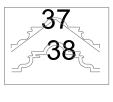













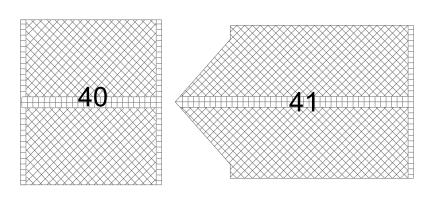


Outside lems around the indows 31+32 and small 33. Around the door 34+35. And front the roof for main 36 and nex 37+38

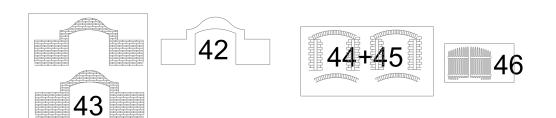
35 34



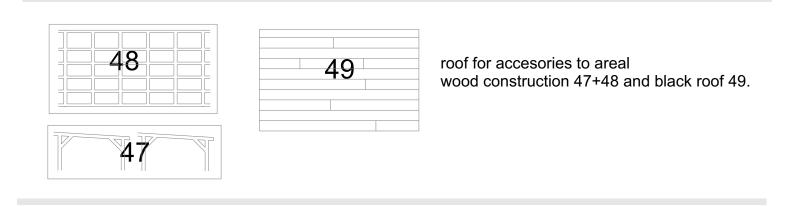
construction under the roof 39 from carton.

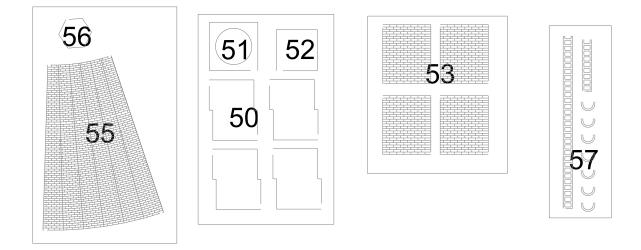


roof from part 40+41



main roof to areal - basic42 the wall 43 and 44+45 and door 46.





Chimney is from base carton 50+51+52 and wall 53. construction 55+56 and accesories 57.